



At Precor, we work hard to earn customer trust. That means putting the needs of you and your exercisers first — from product design and engineering to sales, installation, and support.

Discover the Precor difference and see why our fitness solutions are preferred by exercisers, trainers, facility operators, and business owners alike in over 100 countries.



CARDIO	6
Treadmills	8
Elliptical Fitness Crosstrainers (EFX®)	10
StairClimber	12
Adaptive Motion Trainers (AMT®)	14
Bikes	16
CONNECTED FITNESS	18
Consoles	20
Preva® Networked Fitness	22
Partnerships & Integrations	24
STRENGTH	26
Resolute™ Pin Selected	28
Vitality™ Pin Selected	38
Discovery™ Plate Loaded	44
Discovery™ Benches & Racks	50
Vitality™ Benches & Racks	58
FTS Glide	62
Functional Pin Selected	64
Core and Stretching	68
SERVICES	70
Planning & Design	72
Financing & Leasing	72
Delivery & Installation	73
Service & Support	73
Movement Library	74

## WHY PRECOR

# Three reasons why we're in over 13,000 facilities worldwide

#### 1. PEOPLE-FIRST DESIGN

Our extensive design and engineering process prioritises people — operators, exercisers, and servicers. The result? Easy-to-manage equipment that empowers exercisers.

#### 2. TRUSTED PARTNER

More than just a product supplier, we've provided full-service, total fitness solutions to customers across industries and continents for over 40 years.

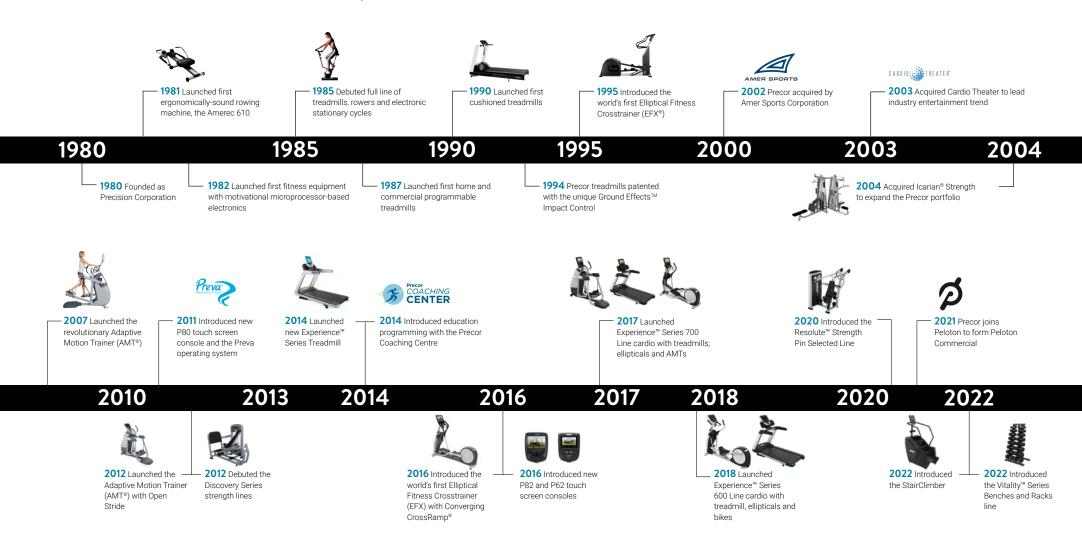
#### 3. GLOBAL SCALE, LOCAL TOUCH

Our network of sales, support, service, and distributor partners ensures you have the help you need, where and when you need it.



## One-of-a-kind design, for over 40 years

Our legacy of "firsts" spans the first-ever ergonomic rowing machine and world's premier elliptical — so you know we'll keep your exercisers working out on the forefront of industry insight. With over 500 pending and issued patents worldwide, we sweat every detail to build products that are intuitive to use, easy to maintain, and deliver a low cost of ownership.



# Proven designs, high-performance parts, and premium materials



"The state-of-the-art cardio equipment from Precor fits perfectly with the elegant design of our studio. The crosstrainer with the Converging CrossRamp is particularly popular with our members and provides an extremely pleasant training experience for our exercisers."

Lars Ossenbeck, Managing Director Fit Plus Wildeshausen Germany







Treadmills	8
Elliptical Fitness Crosstrainers	10
StairClimber	12
Adaptive Motion Trainers®	14
Bikes	16

## Treadmills

A line-up built to adapt to anyone who sets foot on them

- INTEGRATED FOOTPLANT TECHNOLOGY™ (IFT™)
   Recognises natural foot speeds and matches strides for a smooth experience.
- GROUND EFFECTS® IMPACT CONTROL SYSTEM (GFX®)
   Our patented system that combines ideal cushioning, support and stability.
- ACTIVE STATUS LIGHT
   Designed to let you know at a glance the operating condition of your treadmill.
- QUIET & CLEANABLE
   Designed to make less noise and with fewer seams for an easy clean.



#### **800 LINE**

- Incline range: -3% decline to 15% incline
- Speed: 0.8-25 kph + Auto Stop™
- · AC Drive System and next-generation motor controller
- · Active Status Light for maintenance status at a glance



VIDEC



**PRODUCT SPECS** 

#### Frame colour options



Black Pearl





#### **700 LINE**

- Incline range: 0-15% incline
- Speed: 0.8-19 kph + Auto Stop™
- AC Drive System and next-generation motor controller
- Active Status Light for maintenance status at a glance



#### **600 LINE**

- Incline range: 0-15% incline
- Speed: 0.8-19 kph + Auto Stop™
- High-efficiency 3 HP AC motor
- 27 workouts and 19 electronic readouts

#### CONSOLES



P82



P62



P31

## Ellipticals

Machines made to mimic the most natural movement

- EXCLUSIVE CONVERGING CROSSRAMP® TECHNOLOGY
   Mimics the natural converging path of motion while walking or running.
- ELLIPTICAL EXPERTS
   We've studied and improved elliptical performance for the 25 years since we invented it.
- ACTIVE STATUS LIGHT
   Designed to let you know the operating condition of your elliptical at a glance.
- PROTECT AND MAINTAIN
   Easy to clean and maintain with a covered ramp, frame and pivot joints.



VIDEO



**PRODUCT SPECS** 



#### **800 LINE MOVING HANDLEBARS**

- A premium experience with all the bells and whistles
- Converging CrossRamp® is adjustable between 10 and 35 degrees
- Moving handlebars for a total body workout
- Active Status Light

#### Frame colour options



Black Pearl





#### **800 LINE FIXED HANDLEBARS**

- A premium experience with all the bells and whistles
- Converging CrossRamp® is adjustable between 10 and 35 degrees
- Fixed handlebars for a lower body workout
- Active Status Light



#### **600 LINE MOVING HANDLEBARS**

- All the essentials at a value price
- CrossRamp® is adjustable between 10 and 35 degrees
- Moving handlebars for a total body workout

#### **CONSOLES**



P82



P62



**P31** 



## StairClimber

A low-maintenance, high-impact machine that stays a step ahead

#### LOST ITEM SLIDE

Earbuds fell into the gap? A unique design returns personal items without the hassle.

#### • EASY ON, EASY OFF

Thoughtful step-on and step-off platforms make it easy for exercisers of all levels.

#### FAST ACCESS

To decrease downtime, service panels can be removed in under one minute.

#### DYNAMIC STEP CONTROL™

Creates a consistent step for your size and speed.



VIDEO



**PRODUCT SPECS** 



- · Largest step area
- Tested beyond industry standards
- · Low maintenance step chain
- Active Status Light
- · Recommended ceiling height: 3 m

#### Frame colour options



Black Pearl





## Adaptive Motion Trainer®

The only one of its kind that lets you climb, cycle, jog or run without impact

- OPEN STRIDE™ & DYNAMIC ADJUSTABLE STRIDE LENGTH
- Two features. Four movements. Infinite number of workouts.
- FULL BODY, BETTER RESULTS Push and pull handlebars work the upper body for a total body workout.
- NEXT-LEVEL CARDIO FITNESS Research shows that the AMT® drives a high energy expenditure.
- SAVE ON SPACE, AND COST OF OWNERSHIP Packs a big punch yet low energy use.







- An infinite number of workout options
- · Adaptive stride length: 0 to 91 cm
- · Adjustable stride height: 5 levels, 17 to 25 cm
- 20 resistance levels

#### Frame colour options



Black Pearl



### Bikes

Easy-to-use fitness staples, for smooth rides every time

#### STURDY AND SMOOTH

The well-built, durable frame makes for a stable and comfortable ride.

#### QUIET AND CLEANABLE

Designed to make less noise and designed with fewer seams for an easy clean.

#### ULTRA-COMFORTABLE SEAT BACK

Recumbents feature custom-designed, ventilated seat back with unique suspension.

#### ERGONOMICALLY SOUND

Designed for smooth, biomechanically correct pedalling with extra-wide pedals.



PRODUCT SPECS



#### **800 LINE UPRIGHT**

- Over-moulded handlebars and comfortable saddle design
- Dual-sided pedals with integrated straps
- · Simple one-handed seat adjustment
- 25 resistance levels

#### **800 LINE RECUMBENT**

- Step-through design
- · Ventilated, suspension-mounted air flex seat back
- Dual-sided pedals with integrated straps
- · Convenient, one-handed seat adjustment
- 25 resistance levels



#### Frame colour options



Black Pearl





#### **600 LINE UPRIGHT**

- Over-moulded handlebars and comfortable saddle design
- Over-sized pedals with integrated straps
- Familiar pop-pin seat adjustment
- 12 workouts and 18 electronic readouts



#### **600 LINE RECUMBENT**

- Step-through design
- · Ventilated, suspension-mounted air flex seat back
- Over-sized pedals with integrated straps
- Simple single-handed seat adjustment
- 12 workouts and 18 electronic readouts

#### **CONSOLES**



P82



P62



P31

# CONNECTED

Personalised platforms for your exercisers and business



"One of the great things about Precor equipment is the console. It's large, interactive, and easy-to-read with access to applications that give the user something extra."

Philippe Leroy, Owner, Le Loft France







#### CONNECTED FITNESS

Consoles	20
Preva® Networked Fitness	22
Partnerships & Integrations	24

#### **CONNECTED FITNESS**

### Consoles

Add another highlight to the facility tour — your cardio floor — featuring consoles from Precor.

The clean and proven design of these consoles makes it easy for exercisers, whether new to Precor or familiar, to locate controls, inputs, and adjustments. With a brilliant touchscreen and a simple, intuitive interface, they will draw members deeper into their workout.



# 00







#### CAPACITIVE TOUCHSCREEN

With a few simple swipes, exercisers select their workout, entertainment and get moving.

#### MOBILE DEVICE CHARGER

All consoles feature a convenient mobile device charger to keep the tunes and entertainment flowing.

#### MOTION CONTROLS

Large toggle-style controls are within arm's reach making adjustments to speed, resistance and ramps quick and easy.

#### READING RACK

The perfect spot for phone and tablet viewing with the bonus of a hole for feeding charging cables to the mobile device charger.

#### FEATURED WORKOUT

The touchscreen consoles promote new workouts everyday to prevent boredom and encourage variety.



PRODUCT SPECS







#### **P82 TOUCHSCREEN**

The P82 is a 15 in (38.1 cm) capacitive touchscreen console with a quad core processor that seamlessly combines a fitness, television and internet experience into one simple design.

#### **P62 TOUCHSCREEN**

The P62 is a 10 in (25.7 cm) capacitive touchscreen console with a dual core processor that injects contemporary design and a premium networked fitness experience to the cardio floor.

#### **P31 LED**

P31 has a powerful combination of smarts and good looks to work harder for you, your servicers and your exercisers. Available with an optional personal viewing system, or an integrated audio receiver.

#### **CONNECTED FITNESS**

## Preva® Networked Fitness

Media and metrics to keep your exercisers motivated and you up to speed

#### SYNC UP

100+ countries connected.

#### GLOBAL CONNECTIONS

More than 14,000 facilities worldwide.


#### SCREEN TIME

Over 143,000 consoles around the world and growing.

#### MILEAGE MATTERS

More than 1 billion workouts recorded and growing every second.





## Delight your exercisers to drive retention

#### PREVA: THE CARDIO CONNECTON

Preva is our operating system that pairs with a console of your choice. It connects you to the facility floor and connects your exercisers to everything they need — music, films and more.

#### ON-POINT ENTERTAINMENT

Preva gives your exercisers access to media like video on demand (VOD) with curated YouTube® playlists plus the ability to connect to personal streaming accounts like Spotify® and Netflix®.

#### INTERFACE WITH INTELLIGENCE

Better insights are better for everyone. Preva helps exercisers measure activity and track goals and workouts while giving you access to data and insights across your facility.

#### STRENGTHEN YOUR CONNECTION

Stay connected through Preva Mobile at any time, and keep in touch with your exercisers to keep them motivated. You can even customise the interface to match your branding.



#### **CONNECTED FITNESS**

## Partnerships and integrations







ClubCom leverages the industry-leading Preva open platform to provide custom branded and dedicated tiles that connect to your on-demand video library, personal trainer profiles, group exercise schedules and much more.

Integrating the EGYM cardio training system with Precor cardio equipment makes fitness training easier, more intuitive and motivating. Smart Workouts, an automated system with a brief fitness assessment, targets exercisers with cardio programs that are personalized to each individual and incorporate gamification, making them fun and engaging.

By means of powerful mathematical algorithms, Vitale can take into account an exerciser's current fitness level, state of mind, available time, training facilities, weekly training frequency and equipment at their disposal to offer a fully personalised and varied training plan with month-bymonth changes, to adapt to their progress.

#### Gantner





elan is a club management system that enables members to pay for their membership and other items on offer at their club. elan also allows members to complete operational tasks, such as booking classes or providing the club with feedback. The integration with Preva® offers users RFID log in capabilities in addition to customised console screens based on their membership level.

## STRENGTH

Durable and adaptable strength equipment



"We've always had one of London's most extraordinary exercise spaces, but now we also have the latest in high-quality strength equipment to complete the experience that appeals to first-time users and seasoned trainers alike."

Olivier Deen, General Manager Jubilee Hall Gym United Kingdom







#### STRENGTH

Resolute™ Pin Selected	28
Vitality™ Pin Selected	38
Discovery™ Plate Loaded	44
Discovery™ Benches & Racks	50
Vitality™ Benches & Racks	58
FTS Glide	62
Functional Pin Selected	64
Core & Stretching	68



#### **STRENGTH**

### Resolute™ Pin Selected

Smooth, quiet operation and a variety of motion paths

- OPTIMISED FOR THE LONG HAUL
- 1.2 million cycles of testing so equipment lasts and looks great while doing it.
- EASY TO USE

Illustrated instructions and QR codes leading to teaching and tips from a fitness professional will inspire multiple workouts.

BUILT WITH EVERY BODY IN MIND

Re imagined position and performance design optimises function for all exercisers.

HIGH QUALITY, SAY "HELLO" TO PREMIUM DESIGN

From grips to finishes, every detail is designed for lasting quality and ease of use.



VIDE



**PRODUCT SPECS** 



#### THREE YEARS OF BLOOD, SWEAT AND TEARS

With decades of industry experience and three years of studying, developing and testing, we designed these premium, biomechanically sound products to fit the unique needs of every exerciser.

#### Frame colour options



Black Pear



Gloss Metallic Silver

#### **Upholstery colour options**



Black



All Spice



Grey

## Resolute™ Pin Selected Upper Body



RSL0204 BICEPS CURL

Dimensions (LxWxH)

122 x 110 x 148 cm

Weight 197 kg

Weight Stack 73 kg



RSL0208
TRICEPS EXTENSION

Dimensions (LxWxH)

122 x 110 x 148 cm

Weight 209 kg

Weight Stack 73 kg



RSL0215 SEATED DIP

Dimensions (LxWxH)

140 x 121 x 148 cm

Weight 266 kg

Weight Stack 109 kg

#### RESOLUTE™ PIN SELECTED — UPPER BODY







Dimensions (LxWxH)

160 x 139 x 148 cm

Weight 280 kg

Weight Stack 109 kg

### RSL0314 DIVERGING LAT PULLDOWN

Dimensions (LxWxH)

146 x 126 x 206 cm

Weight 266 kg

Weight Stack 109 kg



RSL0324 DIVERGING LOW ROW

Dimensions (LxWxH)

201 x 121 x 148 cm

Weight 264 kg

Weight Stack 109 kg

## Resolute™ Pin Selected upper/lower body



RSL0414
CONVERGING CHEST PRESS

Dimensions (LxWxH)

185 x 126 x 185 cm

Weight 269 kg

Weight Stack 109 kg



RSL0504 LATERAL RAISE

Dimensions (LxWxH)

137 x 125 x 148 cm

Weight 231 kg

Weight Stack 73 kg



RSL0505 REAR DELT PEC FLY

Dimensions (LxWxH)

142 x 97 x 214 cm

Weight 265 kg

Weight Stack 109 kg

#### RESOLUTE™ PIN SELECTED — UPPER/LOWER BODY



RSL0515
CONVERGING SHOULDER PRESS

Dimensions (LxWxH)

155 x 150 x 152 cm

Weight 253 kg

Weight Stack 91 kg



RSL0618 GLUTE EXTENSION

Dimensions (LxWxH)

137 x 102 x 148 cm

Weight 216 kg

Weight Stack 73 kg



RSL0623 SEATED CALF EXTENSION

Dimensions (LxWxH)

135 x 112 x 148 cm

Weight 311 kg

Weight Stack 182 kg

## Resolute™ Selectorized lower body







#### RSL0602 LEG PRESS

Dimensions (LxWxH)

196 x 122 x 148 cm

Weight 375 kg

Weight Stack 182 kg

#### RSL0605 LEG EXTENSION

Dimensions (LxWxH)

155 x 127 x 148 cm

Weight 280 kg

Weight Stack 109 kg

#### RSL0606 PRONE LEG CURL

Dimensions (LxWxH)

155 x 122 x 148 cm

Weight 235 kg

Weight Stack 91 kg

#### RESOLUTE™ PIN SELECTED — LOWER BODY



#### RSL0619 SEATED LEG CURL

Dimensions (LxWxH)

160 x 122 x 148 cm

Weight 277 kg

Weight Stack 109 kg



#### RSL0620 INNER THIGH

Dimensions (LxWxH)

180 x 76 x 148 cm

Weight 260 kg

Weight Stack 91 kg



#### RSL0621 OUTER THIGH

Dimensions (LxWxH)

180 x 76 x 148 cm

Weight 260 kg

Weight Stack 91 kg

## Resolute™ Pin Selected core



#### RSL0315 ROTARY TORSO

Dimensions (LxWxH)

122 x 110 x 148 cm

Weight 210 kg

Weight Stack 73 kg



#### RSL0313 BACK EXTENSION

Dimensions (LxWxH)

122 x 124 x 148 cm

Weight 242 kg

Weight Stack 91 kg



#### RSL0714 ABDOMINAL

Dimensions (LxWxH)

130 x 119 x 148 cm

Weight 254 kg

Weight Stack 73 kg





#### **STRENGTH**

# Vitality™ Pin Selected

Luxe look, compact and a variety of motion paths

DUALS DELIVER 2 FOR 1

More than half of the Vitality line features dual exercise models.

UPSCALE CONTEMPORARY STYLING

Easily blends with Vitality Benches & Racks and Resolute Strength™ Pin Selected.

EASY TO USE

Step-by-step placards are a helpful boost in unstaffed facilities.

DESIGNED WITH LIMITED SPACE IN MIND

All models have a smaller footprint and low profile design.





#### OPTIMISED FOR THE LONG HAUL

Vitality Series Pin Selected delivers on what's vital in a comprehensive conditioning circuit: workout variety, ease of use, space efficiency — all at a budget-friendly price.

Frame colour options

Upholstery colour options



Black Pearl



Black

# Vitality™ Pin Selected upper body



#### VSL001BP CHEST PRESS

Dimensions (LxWxH)

99 x 132 x 176 cm

Weight 222 kg

Weight Stack 109 kg



#### VSL015BP REAR-DELT / PEC FLY

Dimensions (LxWxH)

142 x 137 x 199 cm

Weight 241 kg

Weight Stack 109 kg



#### VSL024BP

MULTI-PRESS

Dimensions (LxWxH)

183 x 148 x 176 cm

Weight 257 kg

Weight Stack 109 kg

#### VITALITY™ PIN SELECTED — UPPER BODY







Dimensions (LxWxH)

132 x 107 x 152 cm

Weight 203 kg

Weight Stack 78 kg

#### VSL026BP PULLDOWN

Dimensions (LxWxH)

201 x 131 x 221 cm

Weight 228 kg

Weight Stack 100 kg



#### VSL014BP ABDOMINAL

Dimensions (LxWxH)

145 x 97 x 152 cm

Weight 228 kg

Weight Stack 91 kg

# Vitality™ Pin Selected lower body



#### VSL005BP LEG EXTENSION

Dimensions (LxWxH)

124 x 114 x 152 cm

Weight 221 kg

Weight Stack 91 kg



#### VSL008BP INNER / OUTER THIGH

Dimensions (LxWxH)

165 x 81 x 152 cm

Weight 201 kg

Weight Stack 77 kg

#### VITALITY™ PIN SELECTED — LOWER BODY



#### VSL010BP LEG PRESS / CALF EXTENSION

Dimensions (LxWxH)

193 x 112 x 176 cm

Weight 289 kg

Weight Stack 134 kg



#### VSL027BP LEG EXTENSION / LEG CURL

Dimensions (LxWxH)

140 x 114 x 152 cm

Weight 265 kg

Weight Stack 109 kg



"Precor's Plate Loaded stations are heavy duty and durable, but easy to work with — it's simple and non-intimidating. We are seeing more and more members venturing into our strength area thanks to Precor."

Nicolas Gavrielides, Operations Manager Neoness France



#### PLATE LOADED

## Discovery™ Plate Loaded

## Put some luxe in that lift

#### • DESIGNED FOR THE MASSES TO ADD MASS

Approachable and easy for first timers, but adaptive for the seasoned athlete.

#### LONG-LIVED PERFORMANCE

Durable, solid frame built to perform for the long run and the most intense use.

#### SIMPLE SOPHISTICATION

Premium finish, clean lines and open design make sure the look stands the test of time.



#### DISCOVERY™ PLATE LOADED



#### **DPL0802 SMITH MACHINE**

#### Dimensions (LxWxH)

148 x 213 x 231 cm

Weight 188 kg

Start Weight 16 kg

Max. Lift Load Capacity 272 kg Angle of Glide Path 11 degrees

#### Frame colour options





Gloss Metallic Silver

#### **Upholstery colour options**



Black



All Spice



Grey

# Discovery™ Plate Loaded







#### DPL0603 HACK SQUAT

Dimensions (LxWxH)

208 x 162 x 148 cm

Weight 220 kg

Start Weight 40 kg

Max. Lift Load Capacity 327 kg

#### **DPL0601**

ANGLED LEG PRESS

Dimensions (LxWxH)

244 x 145 x 145 cm

Weight 270 kg

Start Weight 62 kg

Max. Lift Load Capacity 490 kg

#### **DPL0616**

**CALF RAISE** 

Dimensions (LxWxH)

150 x 76 x 102 cm

Weight 75 kg

Start Weight 11 kg

Max. Lift Load Capacity 204 kg

#### DISCOVERY™ PLATE LOADED







#### **DPL0624 SQUAT MACHINE**

Dimensions (LxWxH)

231 x 170 x 155 cm

Weight 226 kg

Start Weight 18 kg

Max. Lift Load Capacity 245 kg

#### **DPL0520 BICEPS CURL**

Dimensions (LxWxH)

135 x 97 x 122 cm

Weight 117 kg

Start Weight 5.4 kg

Max. Lift Load Capacity 102 kg

#### **DPL0521**

SEATED DIP

Dimensions (LxWxH)

183 x 104 x 94 cm

Weight 130 kg

Start Weight 3.6 kg

Max. Lift Load Capacity 163 kg

# Discovery™ Plate Loaded





Dimensions (LxWxH)

110 x 170 x 176 cm

Weight 160 kg

Start Weight 5.5 kg

Max. Lift Load Capacity 204 kg



## **DPL0541**INCLINE PRESS

Dimensions (LxWxH)

110 x 198 x 179 cm

Weight 157 kg

Start Weight 5.5 kg

Max. Lift Load Capacity 204 kg



#### DPL0550 SHOULDER PRESS

Dimensions (LxWxH)

145 x 155 x 157 cm

Weight 141 kg

Start Weight 4.5 kg

Max. Lift Load Capacity 163 kg

#### DISCOVERY™ PLATE LOADED







#### DPL0305 PULLDOWN

Dimensions (LxWxH)

168 x 130 x 194 cm

Weight 148 kg

Start Weight 2.5 kg

Max. Lift Load Capacity 204 kg

### DPL0309

**SEATED ROW** 

Dimensions (LxWxH)

148 x 127 x 124 cm

Weight 154 kg

Start Weight 4.5 kg

Max. Lift Load Capacity 204 kg

#### **DPL0311**

**INCLINE LEVER ROW** 

Dimensions (LxWxH)

190.5 x 99 x 121 cm

Weight 87 kg

Start Weight 18 kg

Max. Lift Load Capacity 127 kg

#### **STRENGTH**

## Discovery<sup>™</sup> Benches & Racks

The perfect tools for seasoned lifters and those new to strength training

BUILT FOR THE MASSES TO ADD MASS

Approachable and easy for first-timers, but adaptive for the seasoned athlete.

LONG-LIVED PERFORMANCE

Intelligent design and optimised durability, so you can make your strength purchase with confidence.

CONVENIENT STORAGE

Thoughtful and functional built-in storage puts accessories within reach.





#### DISCOVERY™ BENCHES & RACKS



#### DBR0610 POWER RACK

Dimensions (LxWxH)

211 x 160 x 250 cm

Weight 278 kg

Weight Storage Horns 10

Max. Lift Load Capacity 363 kg

Max. Storage Weight 817 kg

#### Frame colour options







#### DBR0611 HALF RACK

Dimensions (LxWxH)

180 x 155 x 250 cm

Weight 205 kg

Weight Storage Horns 10

Max. Lift Load Capacity 272 kg

Max. Storage Weight 817 kg

#### **Upholstery colour options**



Black



## OPTIONAL HALF RACK & POWER RACK ACCESSORIES

- · Band Peg Kit (pair)
- · Combo Rack Connector Kit
- · Side by Side Connector Kit
- · Reverse Bar Catches
- · Torso Trainer
- Dip Station (Power Rack only)
- Olympic Lifting Platforms and inserts (9.4 cm thick, approximately 244 cm W x 183 cm D, excluding inserts).
   A custom logo option is available at an additional cost

# Discovery™ Benches & Racks





Dimensions (LxWxH)

171 x 163 x 189 cm

Weight 124 kg

Weight Storage Horns 8

Max. Lift Load Capacity~273~kg

Max. Storage Weight 798 kg



## DBR0408 OLYMPIC FLAT BENCH

Dimensions (LxWxH)

183 x 165 x 130 cm

Weight 85 kg

Weight Storage Horns 8

Max. Lift Load Capacity 227 kg

Max. Storage Weight 798 kg



## DBR0410 OLYMPIC INCLINE BENCH

Dimensions (LxWxH)

201 x 165 x 140 cm

Weight 100 kg

Weight Storage Horns 8

Max. Lift Load Capacity 227 kg

Max. Storage Weight 798 kg

#### DISCOVERY™ BENCHES & RACKS





Dimensions (LxWxH)

211 x 165 x 130 cm

Weight 98 kg

Weight Storage Horns 8

Max. Lift Load Capacity 227 kg

Max. Storage Weight 798 kg



DBR0119 MULTI-ADJUSTABLE BENCH

Dimensions (LxWxH)

140 x 75 x 46 cm

Weight 48 kg

Max. Lift Load Capacity 182 kg



DBR0101 FLAT BENCH

Dimensions (LxWxH)

132 x 76 x 38 cm

Weight 29 kg

Max. Lift Load Capacity 182 kg

# Discovery™ Benches & Racks





Dimensions (LxWxH)

125 x 76 x 84 cm

Weight 37 kg

Max. Lift Load Capacity 182 kg



DBR0113
ADJUSTABLE DECLINE BENCH

Dimensions (LxWxH)

147 x 76 x 112 cm

Weight 57 kg

Max. Lift Load Capacity 182 kg



DBR0202 PREACHER CURL BENCH

Dimensions (LxWxH)

107 x 94 x 91 cm

Weight 58 kg

Max. Lift Load Capacity 182 kg

#### DISCOVERY™ BENCHES & RACKS



DBR0312 BACK EXTENSION

Dimensions (LxWxH)

135 x 102 x 76 cm

Weight 64 kg

Max. Lift Load Capacity 45.4 kg



DBR0702 VERTICAL KNEE-UP

Dimensions (LxWxH)

69 x 109 x 168 cm

Weight 91 kg

Max. Lift Load Capacity 45.4 kg



DBR0808 BARBELL RACK

Dimensions (LxWxH)

104 x 86 x 150 cm

Weight 83 kg

Max. Storage Weight 363 kg

# Discovery™ Benches & Racks



#### DBR0818 HANDLE RACK

Dimensions (LxWxH)

94 x 66 x 107 cm

Weight 58 kg

Max. Storage Weight 227 kg



#### DBR0817 WEIGHT PLATE TREE

Dimensions (LxWxH)

65 x 75 x 119 cm

Weight 35 kg

Weight Storage Horns 6

Max. Storage Weight 454 kg



#### DBR0813 BEAUTY BELL RACK

Dimensions (LxWxH)

130 x 77 x 104 cm

Weight 93 kg

Max. Storage Weight 181.5 kg



#### DBR0814 3 TIER, 10 PAIR DUMBBELL RACK

Dimensions (LxWxH)

130 x 77 x 104 cm

Weight 97 kg

Max. Storage Weight 227 kg



#### DBR0812 2 TIER, 10 PAIR DUMBBELL RACK

Dimensions (LxWxH)

221 x 71 x 81 cm

Weight 94 kg

Max. Storage Weight 726 kg



#### **DBR0815**

3 TIER, 15 PAIR DUMBBELL RACK

Dimensions (LxWxH)

221 x 77 x 107 cm

Weight 136 kg

Max. Storage Weight 544 kg

#### **STRENGTH**

## Vitality™ Benches & Racks

Offers great exercise variety for smaller spaces

#### MAKE A STRONG FIRST IMPRESSION

High-quality materials and construction deliver a premium appearance for years to come.

#### MEETS THE PREMIUM STANDARD

Tested and warranted to the same standards as our premium strength lines.

#### DESIGNED TO COMPLEMENT

Mixes and matches with FTS Glide, Resolute Strength and Discovery Series.







#### VITALITY™ BENCHES & RACKS





Dimensions (LxWxH)

137 x 76 x 46 cm

Weight 37 kg

Max. Lift Load Capacity 91 kg



#### **VBR6804**

3 TIER, 10 PAIR FLAT DUMBBELL RACK

Dimensions (LxWxH)

122 x 76 x 99 cm

Weight 65 kg

Max. Storage Weight 249 kg



#### **VBR6805**

3 TIER, 15 PAIR FLAT DUMBBELL RACK

Dimensions (LxWxH)

203 x 76 x 99 cm

Weight 96 kg

Max. Storage Weight 544 kg

Frame colour options

ions Upholstery colour options



Black Pearl



Black

# Vitality™ Benches & Racks







#### **VBR6809**

**VERTICAL 8 PAIR DUMBBELL RACK** 

Dimensions (LxWxH)

64 x 79 x 141 cm

Weight 40 kg

Max. Storage Weight 163 kg

#### **VBR6814**

3 TIER, 10 PAIR SADDLE DUMBBELL RACK

Dimensions (LxWxH)

142 x 76 x 102 cm

Weight 63 kg

Max. Storage Weight 249 kg

#### **VBR6815**

3 TIER, 15 PAIR SADDLE DUMBBELL RACK

Dimensions (LxWxH)

208 x 76 x 102 cm

Weight 81 kg

Max. Storage Weight 544 kg

#### VITALITY™ BENCHES & RACKS



#### **VBR6820B**

2 TIER, HORIZONTAL KETTLEBELL SHELF

Dimensions (LxWxH)

122 x 76 x 58 cm

Weight 43 kg

Max. Storage Weight 255 kg



#### **VBR6820**

**UTILITY AND ACCESSORY STORAGE\*** 

Dimensions (LxWxH)

165 x 76 x 234 cm

Weight 82 kg

Max. Storage Weight 322 kg

\*Unit includes kettlebell shelves



#### **STRENGTH**

## FTS Glide

Compact functional training system that delivers near-endless possibilities

SMALL PACKAGE. BIG PUNCH.

A serious full-body workout in the compact footprint of a single machine.

• ONE MACHINE. LIMITLESS POTENTIAL.

Push, pull, press, curl and extend for dozens of workouts for every muscle.

RELIABLY DURABLE

Equipment that stands the test of time, backed by industry-best service.

• EASY TO USE

Illustrated instructions teach and inspire multiple workouts.

CONVENIENT STORAGE

Thoughtful and functional built-in storage puts accessories within reach.





PRODUCT SPECS



## FTS GLIDE FUNCTIONAL TRAINING SYSTEM

Dimensions (LxWxH)

135 x 122 x 216 cm

Weight 305 kg

Weight Stack 2 x 91 kg

#### Frame colour options



Black Pearl



Gloss Metallic Silver

#### **STRENGTH**

## **Functional Pin Selected**

A tried and true must-have for your functional strength area

#### TRAIN FOR DAY-TO-DAY DEMANDS

Pushing-pulling-twisting-lifting movements prepare exercisers for life.


#### ADD TRAINING VARIETY

Choose from an assortment of optional handles, grips and bars.

#### PROVEN RECORD

With decades of real world use, you can count on our Multi-Stations for the long haul.





#### **FUNCTIONAL PIN SELECTED**





Dimensions (LxWxH)

282 x 110 x 236 cm

Weight 268 kg

Weight Stack 114 or 136 kg



304 PULLDOWN

Dimensions (LxWxH)

185 x 110 x 234 cm

Weight 248 kg

Weight Stack 114 or 136 kg



320 DIP-CHIN ASSIST

Dimensions (LxWxH)

155 x 137 x 236 cm

Weight 289 kg

Weight Stack 91 kg

#### Frame colour options



Black Pearl



Gloss Metallic Silver

#### **Upholstery colour options**



Black

## **Functional Pin Selected**



## FTS FUNCTIONAL TRAINING SYSTEM

Dimensions (LxWxH)

249 x 148 x 231 cm

Weight 382 kg

Weight Stack 86 kg



#### 407B ADJUSTABLE CABLE CROSSOVER

Dimensions (LxWxH)

447 x 110 x 231 cm

Weight 396 kg

Weight Stack 68 kg

#### **FUNCTIONAL PIN SELECTED**



820 MULTI-GYM

Dimensions (LxWxH)

465 x 401 x 234 cm

Weight 1475 kg

Optional add-on weights



CW2205

5-STACK

Cable Crossover, Pulldown, Longpull, Adjustable Hi-Lo Pulley

Other Configurations

CW2190 4-Stack Cable Crossover, Pulldown, Longpull

CW2200 5-Stack Cable Crossover, Pulldown, Longpull, Adjustable Hi/Lo Pulley



#### **CORE AND STRETCHING**

# Strengthen and stretch off the floor

#### AB-X

The unique "floating pivot point" design of the Ab-X creates the ideal "crunch" movement while the contoured pads reduce stress to neck and shoulders.

#### STRETCHTRAINER™ 2401

The StretchTrainer 240i enables exercisers to prepare their bodies for a stronger and more satisfying workout.



VIDEO



**PRODUCT SPECS** 





Dimensions (LxWxH)

173 x 91 x 97 cm

Weight 68 kg



#### STRETCHTRAINER 2401

Dimensions (LxWxH)

132 x 71 x 91 cm

Weight 25 kg

#### Frame colour options



Gloss Metallic Silver

#### **Upholstery colour options**



Black

Full-service offerings, tailored to help your brand or community grow



"Club image is very important to us, so we need our equipment working faultlessly at all times. We've always received attentive and professional service from Precor, and the package has more than paid for itself."

Adria Santamaria, Club Manager Anytime Fitness Spain



Planning & Design	72
Financing & Leasing	72
Delivery & Installation	73
Service & Support	73
Movement Library	74



## Planning & Design

Our complete, customised approach to design enables you to create a totally unique fitness environment that reflects your membership profile and represents the aspirations of your business.

- · Complete design and project management
- Visualisation using 2D and 3D graphics
- Inspirational use of space and natural light
- Custom design tailored to individual requirements
- Access and accessibility as defined by the Americans with Disabilities Act (ADA)
- Audio/visual planning



SPACE PLANNER



## Financing & Leasing

We realise that every business is unique, which is why we have dedicated, experienced professionals work with you. In strategic partnership with many financial institutions, they'll help assemble financing and leasing packages that meet the needs of your business.

- We have highly knowledgeable and experienced staff to help you make the right decisions for your business
- · We can offer a variety of financing solutions
- We are committed to providing you with a fast, efficient and enjoyable financing experience



CONTACT SALES





# Delivery & Installation

The moment you place your order, we begin the process of making sure you're completely satisfied. From pre-installation site surveys to equipment training and documentation at installation, our team provides first-class communication and attention to detail.

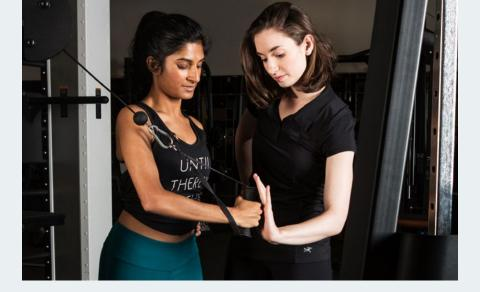
Our extensive network of equipment and AV installers spans the world. We provide them with ongoing service and technical training, so you can be assured of our high standards for quality installation.

## Service & Support

Our warranties and extended warranties provide comprehensive coverage from the start. Adding preventative maintenance keeps your equipment running in top shape and when your warranty expires, we offer service agreement options that keep your equipment going. Our payment programmes take the surprises and guesswork out of your equipment maintenance and repair.







## Movement Library

Quickly access more than a thousand movements and tutorials for Precor cardio, strength, Queenax®, and other functional training equipment to support your training and business.

- English-only video and written materials for the time-sensitive fitness educator
- Includes guidelines for safe set up of equipment and movements
- Content is driven by industry trends and fundamental exercise principles
- Free of charge, 24/7 open-access



#### Trademark Notice

AutoStop, Discovery, Dynamic Step Control, Experience, Integrated Footplant Technology, IFT, Open Stride, Queenax, Resolute, StretchTrainer and Vitality are trademarks of Precor Incorporated Adaptive Motion Trainer, AMT, CrossRamp, EFX, Ground Effects, Icarian and Preva are registered trademarks of Precor Incorporated

ClubCom is a registered trademark of ClubCom, LLC

EGYM is a registered trademark of eGym GmbH

elan is a registered trademark of Hedgehog Concept Limited

Vitale is a registered trademark of Intelligent System Vitale, S.L.

Gantner is a registered trademark of Gantner Electronic GMBH

The Bluetooth® word mark and logos are registered trademarks owned by the Bluetooth SIG, Inc. and any use of such marks by Precor is under license.

Other names in this document and all documents included in this catalogue may be the trademarks or registered trademarks of their respective owners.

#### Intellectual Property Notice

Precor is widely recognised for its innovative, award-winning designs of exercise equipment. Precor aggressively seeks U.S. and foreign patents for both the mechanical construction and the visual aspects of its product design. Any party contemplating the use of Precor product designs is hereby forewarned that Precor considers the unauthorised appropriation of its proprietary rights to be a very serious matter. Precor will aggressively pursue all unauthorised appropriation of its proprietary rights.





משרדים ותצוגה: בני גאון 12, פארק פולג, נתניה 4250801

מרלו"ג : הקטיף 8 פארק תעשיות עמק חפר

® 098653337, © 050-3909001, @: Service.il@unisport.co.il

